

Dimensions cm

D 110 | **MD** 157 | **H** 85 | **AH** 56 | **SH** 44 | **SD** 57 | **MSD** 94 | **MH** 101

TECHNICAL DESCRIPTION

THICK STITCH: STRUCTURE: SPRING SYSTEM: SEAT/BACK CUSHIONS: REMOVABILITY:

MECHANISMS:

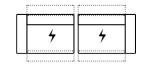
Available as option
Hardwood frame for extra strength
Reinforced Elastic webbing
Ecologic polyurethane foam covered with a layer of dacron wadding

Not possible

Individual seat and headrest power motors for mechanism

USB: BATTERY PACK: BASE OPTION 1: BASE OPTION 2: Available as option Available as option Arm base stainless steel Arm base metal fumè finishing

MAXI SEAT (VERSION OF THE GROUP HAVE THE SAME SEAT WIDTH)



W 234 V106+V108 3 SEATER MAXI RCL ELECTRIC HEAD-FOOT 4

V106 LHF ARMCHAIR MAXI RECLINER
HEAD AND FOOT
V121 LHF ARMCHAIR MAXI ONLY
ELECTRIC HEADREST

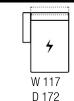
4

V119 ARMLESS CHAIR MAXI RECLINER ELECTRIC HEAD AND FOOT V120 ARMLESS CHAIR MAXI ONLY ELECTRIC HEADREST

W 85



V108 RHF ARMCHAIR MAXI RECLINER
HEAD AND FOOT
V122 RHF ARMCHAIR MAXI ONLY
ELECTRIC HEADREST



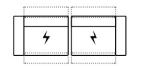
V506 LHF CHAISE LONGUE MAXI ONLY ELECTRIC HEADREST

W 91



V507 RHF CHAISE LONGUE MAXI ONLY ELECTRIC HEADREST

SMALL SEAT (VERSION OF THE GROUP HAVE THE SAME SEAT WIDTH)



W 182 V125+V126 2 SEATER MAXI RCL ELECTRIC HEAD-FOOT



W 91
V125 LHF ARMCHAIR MINI RECLINER
ELECTRIC HEAD AND FOOT
V127 LHF ARMCHAIR MINI ONLY
ELECTRIC HEADREST



V123 ARMLESS CHAIR MINI RECLINER ELECTRIC HEAD AND FOOT V124 ARMLESS CHAIR MINI ONLY ELECTRIC HEADREST



V126 RHF ARMCHAIR MINI RECLINER ELECTRIC HEAD AND FOOT V128 RHF ARMCHAIR MINI ONLY ELECTRIC HEADREST



CLINER D 172 OT V508 LHF CHAISE LONGUE MINI ONLY ONLY ELECTRIC HEADREST



D 172 V509 RHF CHAISE LONGUE MINI ONLY ELECTRIC HEADREST

JOLLY (CAN BE COMBINED WITH ALL THE VERSION GROUP)



W 149
V104 ARMCHAIR RECLINER ELECTRIC
HEAD AND FOOT
V150 ARMCHAIR ONLY ELECTRIC
HEADREST



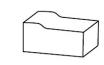
W 114 D 114 H 45 V601 SQUARE OTTOMAN



W 124 D 124 V414 SQUARE CORNER



W 33 MW 51 H 52 V620 CONSOLLE ANGLE



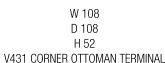
W 52 H 52 V621 CONSOLLE STRAIGHT



V701 TRAY CONSOLLE

STANDARD

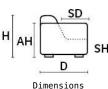






W 114 D 114 H 52 V414 CORNER OTTOMAN





D 110 | **MD** 157 | **H** 85 | **AH** 56 | **SH** 44 | **SD** 57 | **MSD** 94 | **MH** 101



FOOT OPTION 1: STAINLESS STEEL FINISHING

FOOT OPTION 2: STAINLESS STEEL FUME' FINISHING

TECHNICAL DESCRIPTION

MECHANISMS:

THICK STITCH: Available as option STRUCTURE: Hardwood frame for extra strength SPRING SYSTEM: Reinforced Elastic webbing SEAT/BACK CUSHIONS: Ecologic polyurethane foam covered with a layer of dacron wadding REMOVABILITY: Not possible

Individual seat and headrest power motors for mechanism

USB: BATTERY PACK: BASE OPTION 1: BASE OPTION 2: Available as option Available as option Arm base stainless steel Arm base metal fumè finishing

